The Effectiveness of Nitrogen Fertilization in *Codiaeum variegatum* L. and *Sansevieria trifasciata* L. and the Effects on Pb Accumulation

Mahayu Woro Lestari^{1*}, Anis Rosyidah¹, and Bulbul Purkait²

¹Faculty of Agriculture, University of Islam Malang, MT. Haryono Street No. 193, Malang, East Java 65144, Indonesia ²Department of Biochemistry, Midnapore Medical College, West Bengal, India

ARTICLE INFO

Received: 2 Feb 2020 Received in revised: 4 May 2020 Accepted: 4 Jun 2020 Published online: 16 Jun 2020 DOI: 10.32526/ennrj.18.3.2020.30

Keywords:

Ammonium fertilizer/ Accumulation/ Codiaeum/ Lead/ Sansevieria

* Corresponding author: E-mail: mwlestari@unisma.ac.id

ABSTRACT

The use of $(NH_4)_2SO_4$ fertilizer is vital in increasing plant growth and reducing the Pb content in soil. This study determined the ability of *Codiaeum* and *Sansevieria* to accumulate Pb due to $(NH_4)_2SO_4$ fertilization and its effects on their growth rate. The ammonium fertilizer was applied three days after repotting according to these treatment levels: 0, 100, and 200 kg N/ha, denoted as P₀, P₁, and P₂, respectively. The height of *Codiaeum* decreased by 45.04%, 24.67%, and 13.70% in treatment P₀, P₁ and P₂, respectively, one week after repotting. The Pb concentrations in *Codiaeum* decreased with increasing doses of N fertilizer, while in *Sansevieria*, Pb concentrations increased with higher doses of N fertilizer. A reduction in the soil pH was seen with increasing dosage of N fertilization in *Codiaeum*, while the pH of the medium with *Sansevieria* was stable. Therefore, the effect of the different N doses, which causes a decrease in soil pH, was more significant in *Codiaeum* compared with *Sansevieria*. Furthermore, the highest value of TF was found in *Codiaeum* treated with 200 kg N/ha.

1. INTRODUCTION

Lead (Pb) is one of the heavy metal pollutants that is one of the most important worldwide ecological problems. It is heavy metal contaminant in the environment. Pb poisoning is an old and significant public-health problem throughout the world (Flora et al., 2006). Pb contamination in the plant environment has been shown to be highly toxic with affects on some processes such as depression of seed germination (Islam et al., 2007).

Most soil used for the purpose of agriculture obtains its heavy metals from agrochemicals through synthetic fertilizers and pesticides. Parkpian et al. (2003), and Atafar et al. (2010) reported that chemical fertilization increased the presence of heavy metals in soils. Also, Ogunlade (2011) reported that the use of heavy metals such as Cu, Pb, and Hg in various pesticides contribute to the increase in their concentration in soils and plants.

Additionally, soil naturally contains these heavy metals, some of which play vital roles in the physiological processes of plants. Examples include Fe, Cu, Zn, and Ni, but in relatively small amounts. An excess of these metals is generally toxic to the plants. However, Cd and Pb are very poisonous, and, so far, their role is unknown in plant chemistry. According to (Lawlor et al., 2004), both elements are essential chemical contaminants in the environment and highly toxic to plants, animals, and humans. However, strategies implemented to clean up contaminated areas are generally costly (Longhurst et al., 2004), hence, there is a need to develop a cheap and environmentally friendly approach, such as fertilizing nitrogen using Ammonium Sulfate ((NH₄)₂SO₄).

In general, $(NH_4)_2SO_4$ is an inorganic salt with several uses, among which is as a soil fertilizer since it contains 21% nitrogen and 24% sulfur. When added to a planting medium, it forms Ammonium $(NH_4)^+$ and Sulfide $(SO_4)^{-2}$. In addition, the sulfide ions could bind with Pb⁺² to form PbSO₄, which plants easily absorb (Gurnita et al., 2017). Additionally, it has been shown through some studies that ammonium sulfate has the capacity to accumulate Pb content in *Brassica pekinensis* and *B. juncea* var. multiceps (Wang et al., 2008b; Xiong and Lu, 2002), and in bicolor sorghum leaves (Zhuang et al., 2009).

Citation: Lestari MW, Rosyidah A, Purkait B. The effectiveness of nitrogen fertilization in *Codiaeum variegatum* L. and *Sansevieria trifasciata* L. and the effects on Pb accumulation. Environ. Nat. Resour. J. 2020;18(3):314-321. DOI: 10.32526/ennrj.18.3.2020.30

Phytoremediation is defined as the use of green plants to remove pollutants from the environment or to render them harmless. Phytoremediation can be applied to both organic and in-organic pollutants, present in solid substrates (e.g., soil), liquid substrates (e.g., water), and the air. One area of phytoremediation is phytoextraction. Salt et al. (1998), and Schmidt (2003) reported that the application of ammonium sulfate fertilizers to plants helps in increasing the efficiency of phytoextraction. According to Garbisu and Alkorta (2001), Quartacci et al. (2006), and Laidlaw et al. (2012), phytoextraction uses green plants to eliminate toxic metals from contaminated soil, making it an environmentally safe, relatively cheap and technically applicable strategy for the improvement of soils contaminated with heavy metals. However, its efficiency in hyperaccumulators is generally considered too slow due to low biomass production, slow growth rates and high metal specificity (Mulligan et al., 2001; Puschenreiter et al., 2001; Lesage et al., 2005).

The process of absorption and accumulation of heavy metals by plants starts with root absorption. Heavy metals must be in the form of a solution so that they can be absorbed by the roots of the plant. Heavy metals can reach the endoderm layer of the roots of the plant and then pass through xylem and phloem to the top of the plant. In this method, the plant attempts to avoid heavy metal contamination from its cells by storing heavy metals in certain organs, such as roots or leaves, so as not to inhibit the metabolism of tissue processes (Tangahu et al., 2011). Two of the plants that can absorb and accumulate heavy metals are *Codiaeum variegatum* and *Sansevieria trifasciata*. Both of these plants have been shown to be effective in removing Pb from polluted soil (Kumar and Saritha, 2014).

Application of inorganic fertilizers containing NH₄⁺, on plant mobilization of Pb is greatly increased even at low pH (Tu et al., 2000; Schmidt, 2003). Similarly, the application of nitrogen modifications effectively increased the accumulation of Pb (Lin et al., 2010). However, the influence of (NH₄)₂SO₄ on the improvement of Pb uptake was not very prominent.

This project studied the growth rate of *Codiaeum* and *Sansevieria* and their ability to accumulate Pb due to fertilization with $(NH_4)_2SO_4$.

2. METHODOLOGY

2.1 Time and place

This research was conducted in the greenhouse

of Agriculture Faculty, University of Islam Malang, East Java, Indonesia from September to November 2018. The altitude is 550 m above sea level, with a temperature of 20-29°C, at 112°06'-112°07' east longitude and 7°06'-8°02' north latitude.

2.2 Materials

The varieties of plants used in this study were *Codiaeum* with Gracepink and *Sansevieria*. The *Codiaeum* was two months old with height ± 30 cm and ± 40 cm for the *Sansevieria* with the same age range. Both plants were acclimatized to the greenhouse for one month before planting. Also, one week prior to planting, the soil was prepared in a 5 kg plastic bag mixed with Pb (NO₃)₂ at a dose of 350 mg/kg of soil. Then the N fertilizer using ammonium sulfate was applied 3 days after repotting according to these treatments -0, 100 kg N/ha (1.19 g (NH₄)₂SO₄/polybag) and 200 kg N/ha (2.38 g (NH₄)₂SO₄/polybag).

2.3 Parameters measured

The growth of Codiaeum and Sansevieria was evaluated starting one week after planting at intervals once a week, by measuring the plant height and leaf area. Plant height was determined by extending the last collared leaf upright. Plant heights were also measured for each individual plant before harvest. Leaf areas were measured with Leaf Area Meter (LAM). Also, the effect of N fertilizer in the accumulation of Pb was determined using an Atomic Absorption Spectrophotometer. The effects on growth rate were evaluated by measuring the total root length, root dry weight, soil pH, concentration of Pb on soil, crop and root, and the Translocation Factor (TF). According to MacFarlane et al. (2002), TF values are calculated to determine the transfer of accumulated metal from roots to the plant crop. It is calculated as follows:

Pb on shoot Pb on root

2.4 Experimental design

The data analysis used in this study was the Factorial Random Block Design. The treatment have two factors. The first factor was a dose of nitrogen, consisting of three levels -0, 100, and 200 kg N/ha.(Wati et al., 2019). The second factor were the plants used *Codiaeum* and *Sansevieria*. Then, all the combination treatments were replicated three times, and each treatment consisted of three samples.

2.5 Statistical analysis

The statistical analysis was performed using SPSS V.17 software (SPSS Inc., Chicago, IL, USA). The data were expressed in the form of means±standard error, and the means were statistically compared using the Duncan's multiple range test (DMRT) at the p<0.05% level.

3. RESULTS AND DISCUSSION

3.1 Result

3.1.1 The effect of nitrogen dose to plant growth

The height of the *Codiaeum* decreased by 45.04% in treatment P₀, although not significantly different from P₁ (24.67%) and P₂ (13.70%) in one week after repotting. This decrease was due to falling leaves. It supposedly happens due to the influence of Pb on the media. Then from the second week onwards, *Codiaeum* started forming new leaves. However, *Sansevieria* showed more resistance to Pb, as the different doses of N had no influence on the plant height. Figure 1 shows that there was no significant change in plant height from the first to the seventh week.

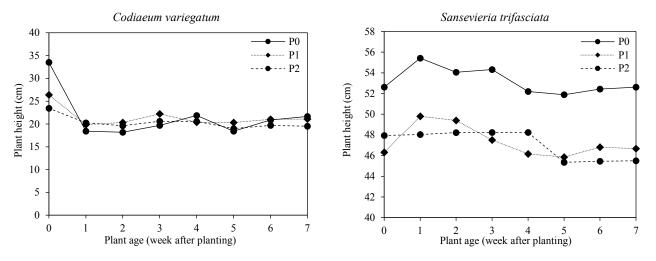


Figure 1. *Codiaeum variegatum* and *Sansevieria trifasciata* plant height development due to N fertilization. (P₀: control; P₁: dose of N 100 kg/ha; P₂: dose of N 200 kg/ha).

The mean of leaf area decreased by 21.19% (P₀), 21.62% (P₁), and 21.40% (P₃), respectively, for the three treatments for *Codiaeum* as shown in Figure 2. This was as a result of leaf loss due to soil exposure to Pb. However in *Sansevieria*, the reduction occurred only in the first week by 13.46% (P₀), 23.08% (P₁), and 17.82% (P₂). The decrease started with contraction

at the leaves tips, which eventually dried out. The different doses of nitrogen did not affect the leaf area. The N fertilizer in *Codiaeum* is not able to increase plant height and leaf area. The loss of leaves in the first week is more due to the influence of Pb on media. In *Sansevieria*, N fertilizer and Pb had no significant effect.

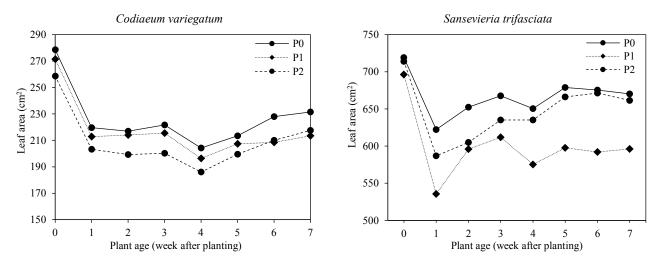


Figure 2. Codiaeum variegatum and Sansevieria trifasciata leaf area development due to nitrogen fertilizer (P₀: control; P₁: dose of N 100 kg/ha; P₂: dose of N 200 kg/ha).

3.1.2 The effect of nitrogen dose and concentration of Pb on crop, root and soil

In *Codiaeum*, the concentrations of Pb in the crop, roots, and soil decreased with increasing dose of N fertilizer. However in *Sansevieria*, the

concentrations of Pb in the crop increases with an increasing dose of N fertilizer. N fertilizer does not affect Pb uptake in roots and soil. N fertilizer in *Codiaeum* can reduce Pb uptake in crops, roots, and soil, but it is not effective for *Sansevieria* (Figure 3).

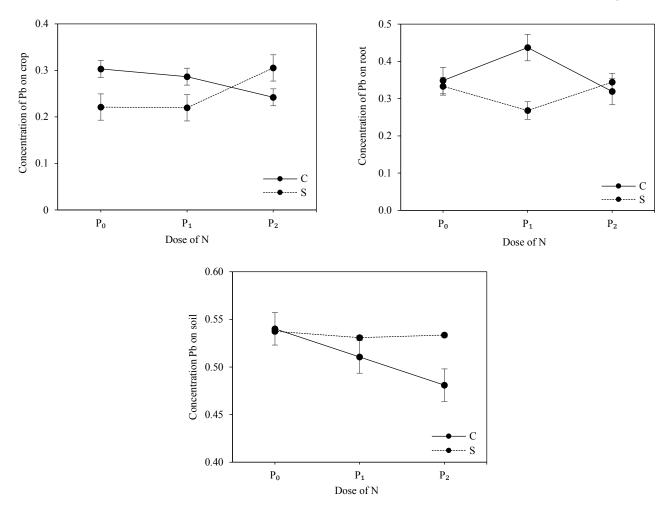


Figure 3. Concentration of Pb on crop, root, and soil due to dose of nitrogen fertilizer (P₀: control; P₁: dose of N 100 kg/ha; P₂: dose of N 200 kg/ha; C: *Codiaeum*; S: *Sansevieria*).

3.1.3 The effect of nitrogen dose with soil pH and tranlocation factor (TF)

The analysis of the *Codiaeum* soil shows that increasing the dose of N fertilization reduces the soil pH but tend to be stable in the medium planted with *Sansevieria* (Figure 4). Hence, the higher the fertilizer dose, the lower the pH value. The effect of N fertilizer doses with respect to decreasing soil pH was more significant in the *Codiaeum* compared with *Sansevieria*. Similarly, the highest TF value was found in *Codiaeum* treated with 200 kg N/ha fertilizer, as shown in Figure 4. This means that *Codiaeum* fertilized with 200 kg of N/ha was better for translating Pb from the root to the plant crop.

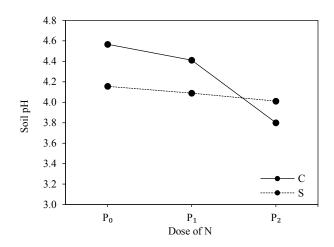


Figure 4a. Soil pH value due to dose of N fertilizer (P₀: control; P₁: dose of N 100 kg/ha; P₂: dose of N 200 kg/ha; C: *Codiaeum*; S: *Sansevieria*).

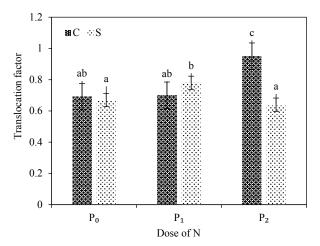


Figure 4b. TF value due to dose of N fertilizer (P₀: control; P₁: dose of N 100 kg/ha; P₂: dose of N 200 kg/ha; C: *Codiaeum*; S: *Sansevieria*) (cont.).

The relationship between the dose of N fertilizer and the absorption of Pb in the root and crop, as shown in Figure 5 tend to follow a quadratic pattern. The higher the dose of N fertilizer at a certain level, the greater the absorption of Pb in the root and crop, and after this level, the absorption of Pb decreases. Also, the optimal dose for *Codiaeum* was between 95-166.7 kg N/ha with root and crop absorption levels of Pb at 0.43875 ppm and 0.32753 ppm respectively. In addition, the optimal dose of *Sansevieria* was between 108.3-116.7 kg N/ha with root and crop absorption levels of Pb at 0.37383 ppm and 0.29292 ppm respectively.

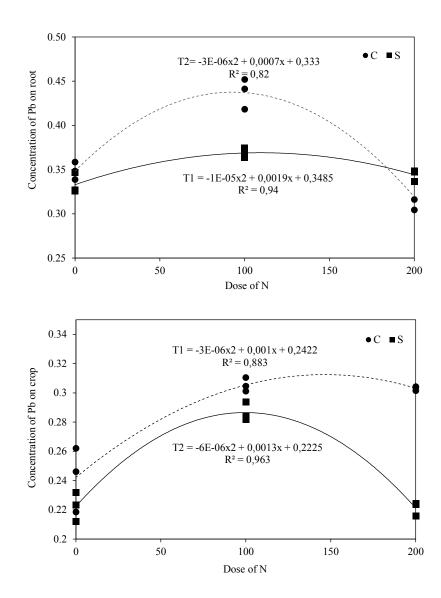


Figure 5. Graph of the relationship between the dose of N fertilizer and the absorption of Pb in roots and crops in *Codiaeum* and *Sansevieria*.

3.2 Discussion

Plants have a huge sensitivity to the presence of heavy metals in the growing media. The response shown by plants is strongly influenced by their species and the growth media, which was soil in this case. The effect of Pb largely depends on its concentration, soil properties, and plant species involved (Patra et al., 2004; Yilmaz et al., 2009). Additionally, there are many reports of toxicity of Pb in plants (Choudhury and Panda, 2005), including mitotic disorders (Jiang and Liu, 2000), inhibition of root and shoot growth (Liu et al., 2009), induction of leaf chlorosis (Pandey et al., 2007), reduction of photosynthesis (Xiao et al., 2008) and inhibition or activation of some enzymatic activities (Verma and Dubey, 2003; Sharma and Dubey, 2005; Liu et al., 2009). All these are mainly obvious in Codiaeum plant. However, the leaves of Sansevieria showed symptoms of dryness (necrosis) and wrinkles. Also, a study conducted by Sorrentino (2018) shows that the exposure of leaves to heavy metals causes an indirect decrease in its pigment concentration as a result of decrease in the rate at which Fe is transported to the leaves, resulting in the interruption of pigment synthesis.

Pb is absorbed by plants when the soil organic matter content and fertility are low. The soil composition, pH and cation exchange capacity (CEC) also affect the transfer of Pb from soil to plants. The Pb in this situation is separated from the bonding of the earth in the form of ions which move freely and then absorbed by plants through ion exchange. In addition, Pb are absorbed by plant roots when other heavy metals are unable to inhibit their presence. This causes the soil to be dominated by Pb cations, thereby reducing other cations in the root absorption complex. Furthermore, the absorbed Pb²⁺ from the roots into the plant inhibits the formation of enzymes and the process of plant metabolism, which includes the process of respiration which produces ATP used for photosynthesis. Hence, cell division (height, number and biomass) and reproduction are disrupted. According to (Alloway, 1990), the continuous occurrence of this, has a long term effect of reducing the quality of fragrant root plants growth, thereby affecting the general plant growth.

Soil pH is also important to plants and according to Brown et al. (1994), Dijkshoorn et al. (1983), and Zeng et al. (2011), who reported that pH is a key factor influencing the availability of heavy metals for root uptake. Zaccheo et al. (2006) revealed that the administration of $(NH_4)_2SO_4$ and $(NH_4)_2S_2O_3$

reduces soil pH by approximately two units, and the presence of metals increases in soil solution. Also, the higher the pH value, the lower the presence of Pb metal, but high pH affects the precipitation of metal complexes (Wang and Chen, 2006). Fertilizers with high content of NH4⁺ leads to the reduction in the soil pH. Also, the application of (NH₄)₂SO₄, being an oxidizing acid fertilizer, has the capacity to reduce the soil pH and increase the availability of heavy metals in the soil. These have been confirmed by many researchers (Eriksson, 1990; Lou, et al., 2005; Wang et al., 2008a). Furthermore, Schmidt (2003) suggested that the use of (NH₄)₂SO₄ could be considered a low cost phytoextraction strategy because it is proven that the dissolution of Pb and Cu occurs at lower pH values. Mainly, phytoremediation is a means of reducing heavy metal pollution which saves energy and is cost effective. Also, one of the applications of phytoremediation is phytostabilization. This is usually carried out to reduce contaminants in the soil, thereby reducing the movement levels of metals. Also, during phytostabilization, the concentrations of metals in the crop are lower compared with those in the roots (Ma et al., 2001). Based on calculating the concentrations of metals in the crop and roots, Sansevieria is considered a more tolerant plant against heavy metals or as a good candidate for phytostabilization strategies.

Generally, plants actively prevent the movement of metals from the root to the crown by sequestering the metal available in the roots, especially in the vacuole or cell wall (Gupta and Sinha, 2008). Additionally, the root has a system of preventing the transport of metal to the leaves, especially the non-essential metals, thereby leading to its accumulation at the root. According to Yoon et al. (2006), Pb is one of the non-essential metals plants tend to stack in the roots.

4. CONCLUSION

The *Sansevieria* is more responsive to N fertilization, hence, it could be considered as a more tolerant plant against heavy metals or as a good candidate for phytostabilization strategies.

REFERENCES

- Alloway BJ. Heavy metals in soils. In: Alloway BJ, editor. Soil Processes and the Behaviour of Metals. United Kingdom: Blackie and Son ltd; 1990. p. 7-28.
- Atafar Z, Mesdaghinia A, Nouri J, Homaee M, Yunesian M, Ahmadimoghaddam M, Mahvi AH. Effect of fertilizer

application on soil heavy metal concentration. Environmental Monitoring and Assessment 2010;160(1-4):83.

- Brown SL, Chaney RL, Angle JS, Baker AJ. Phytoremediation potential of *Thlaspi caerulescens* and bladder campion for zinc-and cadmium-contaminated soil. Journal of Environmental Quality 1994;23(6):1151-7.
- Choudhury S, Panda SK. Toxic effects, oxidative stress and ultrastructural changes in moss *Taxithelium nepalense* (Schwaegr.) broth. under chromium and lead phytotoxicity. Water Air and Soil Pollution 2005;167(1-4):73-90.
- Dijkshoorn W, Lampe JEM, Van Broekhoven LW. The effect of soil pH and chemical form of nitrogen fertilizer on heavy metal contents in rye grass. Fertilizer Research 1983;4(1):63-74.
- Eriksson JE. Effects of nitrogen-containing fertilizers on solubility and plant uptake of cadmium. Water, Air, and Soil Pollution 1990;49(3-4):355-68.
- Flora SJ, Flora G, Saxena G. Environmental occurrence, health effects and management of lead poisoning. In: Casas JS, Sordo J, editors. Lead Chemistry, Analytical Aspects, Environmental Impact and Health Effects. Elsevier B.V.; 2006. p. 158-228.
- Garbisu C, Alkorta I. Phytoextraction: A cost-effective plantbased technology for the removal of metals from the environment. Bioresource Technology 2001;77(3):229-36.
- Gupta AK, Sinha S. Decontamination and/or revegetation of fly ash dykes through naturally growing plants. Journal of Hazardous Materials 2008;153(3):1078-87.
- Gurnita, Sondari N, Budiasih R. The effect of ammonium sulfate inducer on growth and content of lead metal (Pb) on *Vetiveria zizanoides* L. grass planted on gold mine tailings. Biosfer: Journal of Biology Education 2017;2(1):26-35.
- Islam E, Yang X, Li T, Liu D, Jin X, Meng F. Effect of Pb toxicity on root morphology, physiology and ultrastructure in the two ecotypes of *Elsholtzia argyi*. Journal of Hazardous Materials 2007;147(3):806-16.
- Jiang WS, Liu DH. Effects of Pb²⁺on root growth, cell division, and nucleolus of *Zea mays* L. Bulletin of Environmental Contamination and Toxicology 2000;65(6):786-93.
- Kumar GH, Saritha K. Lead uptake and its effects on antioxidant defence system in *Sansevieria roxburghiana* schult & schult. F. International Journal of Current Research in Chemistry and Pharmaceutical Sciences 2014;1(5):33-9.
- Laidlaw WS, Arndt SK, Huynh TT, Gregory D, Baker AJ. Phytoextraction of heavy metals by willows growing in biosolids under field conditions. Journal of Environmental Quality 2012;41(1):134-43.
- Lawlor DW, Mengel K, Kirkby EA. Principles of plant nutrition. Annals of Botany 2004;4(93):479-80.
- Lesage E, Meers E, Vervaeke P, Lamsal S, Hopgood M, Tack FM, Verloo MG. Enhanced phytoextraction: II. Effect of EDTA and citric acid on heavy metal uptake by *Helianthus annuus* from a calcareous soil. International Journal of Phytoremediation 2005;(2):143-52.
- Lin C, Zhu T, Liu L, Wang D. Influences of major nutrient elements on Pb accumulation of two crops from a Pbcontaminated soil. Journal of Hazardous Materials 2010;174(1-3):202-8.
- Liu D, Zou J, Meng Q, Zou J, Jiang W. Uptake and accumulation and oxidative stress in garlic (*Allium sativumL*.) under lead phytotoxicity. Ecotoxicology 2009;18(1):134-43.
- Longhurst RD, Roberts AHC, Waller JE. Concentrations of arsenic, cadmium, copper, lead, and zinc in New Zealand

pastoral topsoils and herbage. New Zealand Journal of Agricultural Research 2004;47(1):23-32.

- Lou Y, Zhang Y, Lin X. Effects of forms of nitrogen fertilizer on the bioavailability of heavy metals in the soils amended with bio solids and their uptake by corn plant. Journal of Zhejiang University: Agriculture and Life Sciences 2005;31(4):392-8.
- Ma LQ, Komar KM, Tu C, Zhang W, Cai Y, Kennelley ED. A fern that hyperaccumulates arsenic. Nature 2001;409:579.
- MacFarlane GR. Leaf biochemical parameters in Avicennia marina (Forsk.) Vierh as potential biomarkers of heavy metal stress in estuarine ecosystems. Marine Pollution Bulletin 2002;44(3):244-56.
- Mulligan CN, Yong RN, Gibbs BF. Remediation technologies for metal contaminated soils and sediments: An evaluation. Engineering Geology 2001;60(1-4):193-207.
- Ogunlade MO, Agbeniyi SO. Impact of pesticides use on heavy metal pollution in cocao soil of Cross- River, Nigeria. African Journal of Agriculture Research 2011;6(16):3725-8.
- Pandey S, Gupta K, Mukherjee AK. Impact of cadmium and lead on Catharanthusroseus: A phytoremediation study. Journal of Environmental Biology 2007;28(3):655-62.
- Parkpian P, Leong ST, Laortanakul P, Thunthaisong N. Regional monitoring of lead and cadmium contamination in a tropical grazing land site, Thailand. Environmental Monitoring and Assessment 2003;85(2):157-73.
- Patra M, Bhowmik N, Bandopadhyay B, Sharma A. Comparison of mercury, lead and arsenic with respect to genotoxic effects on plant systems and the development of genetic tolerance. Environmental and Experimental Botany 2004;52(3):199-223.
- Puschenreiter M, Stoeger G, Lombi E, Horak O, Wenzel WW. Phytoextraction of heavy metal contaminated soils with *Thlaspi goesingense* and *Amaranthus hybridus*: Rhizosphere manipulation using EDTA and ammonium sulfate. Journal Plant Nutrition Soil Science 2001;164(6):615-21.
- Quartacci MF, Argilla A, Baker AJM, Navari-Izzo F. Phytoextraction of metals from a multiply contaminated soil by Indian mustard. Chemosphere 2006;63(6):918-25.
- Salt DE, Smith RD, Raskin I. Phytoremediation. Annual Review of Plant Biology 1998;49(1):643-68.
- Schmidt U. Enhancing phytoextraction. Journal of Environmental Quality 2003;32(6):1939-54.
- Sharma P, Dubey RS. Lead toxicity in plants. Brazilian Journal of Plant Physiology 2005;17:35-52.
- Sorrentino MC, Capozzi F, Amitrano C, Giordano S, Arena C, Spagnuolo V. Performance of three cardoon cultivars in an industrial heavy metal-contaminated soil: Effects on morphology, cytology and photosynthesis. Journal of Hazardous Materials 2018;351:131-7.
- Tangahu BV, Abdullah S, Rozaimah S, Basri H, Idris M, Anuar N, Mukhlisin M. A review on heavy metals (As, Pb, and Hg) uptake by plants through phytoremediation. International Journal of Chemical Engineering 2011;2011:ID 939161.
- Tu C, Zheng CR, Chen HM. Effect of applying chemical fertilizers on forms of lead and cadmium in red soil. Chemosphere 2000;41(1-2):133-8.
- Verma S, Dubey RS. Lead toxicity induces lipid peroxidation and alters the activities of antioxidant enzymes in growing rice plants. Plant Science 2003;164(4):645-55.
- Wang JL, Chen C. Biosorption of heavy metal by Saccharomyces cerevisiae: A review. Biotechnology Advances 2006;24(5): 427-51.

- Wang L, Zhou Q, Sun Y. Intensification of *Solanum nigrum* L. Yilr remedying cadmium contaminated soils by nitrogen and
- potassium fertilizers. China Environmental Science 2008a;28(10):915-20. Wang YH, Ai SY, Li MJ, Yang SH, Yao JW. Effects of using
- nitrogen fertilizer on distribution of Pb in the soil. Environmental Pollution Control 2008b;30(7):39-42.
- Wati DR, Sholihah A, Rosyidah A. Response of *Codiaeum* variegatum L. and Sansevieria trifasciata L. due to addition of types of nitrogen fertilizers to polluted soil of lead. Agronisma 2019;7(1):84-90.
- Xiao W, Hao H, Liu XQ, Liang C, Chao L, Su MY, Hong FH. Oxidative stress induced by lead in chloroplast of spinach. Biological Trace Element Research 2008;126(1-3):257-68.
- Xiong ZT, Lu P. Joint enhancement of lead accumulation in Brassica plants by EDTA and ammonium sulfate in sand culture. Journal of Environmental Sciences 2002;14(2):216-20.

- Yilmaz K, Akinci İE, Akinci S. Effect of lead accumulation on growth and mineral composition of eggplant seedlings (*Solarium melongena*). New Zealand Journal of Crop and Horticultural Science 2009;37(3):189-99.
- Yoon J, Cao X, Zhou Q, Ma LQ. Accumulation of Pb, Cu, and Zn in native plants growing on a contaminated Florida site. Science of the Total Environment 2006;368(2-3):456-64.
- Zaccheo P, Crippa L, Pasta VDM. Ammonium nutrition as a strategy for cadmium mobilisation in the rhizosphere of sunflower. Plant and Soil 2006;283(1-2):43-56.
- Zeng F, Ali S, Zhang H, Ouyang Y, Qiu B, Wu F, Zhang G. The influence of pH and organic matter content in paddy soil on heavy metal availability and their uptake by rice plants. Environmental Pollution 2011;159(1):84-91.
- Zhuang P, Wensheng SHU, Zhian LI, Bin LIAO, Jintian LI, Jingsong SHAO. Removal of metals by sorghum plants from contaminated land. Journal of Environmental Sciences 2009;21(10):1432-7.